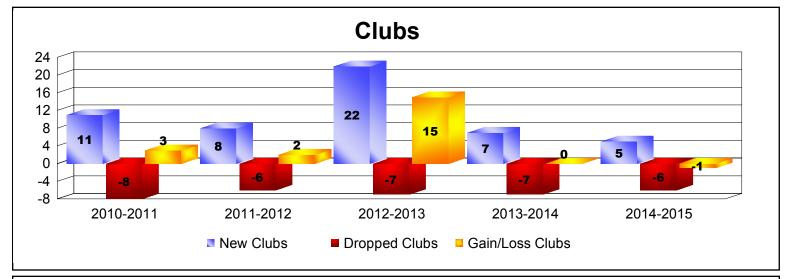
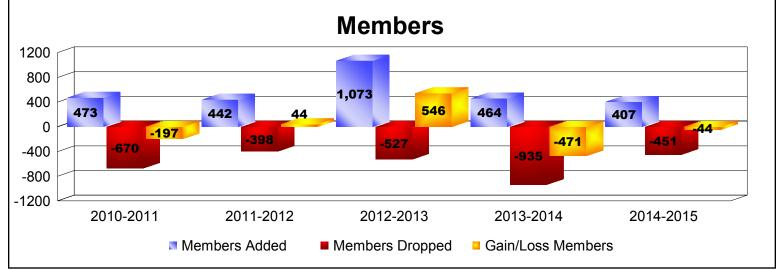
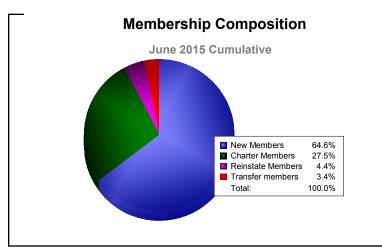
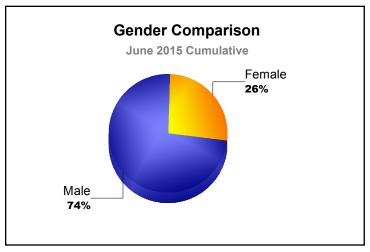
District 323 G2 As of June 2015 Cumulative

Year	New Clubs	Dropped Clubs	Gain/ Loss Clubs	New Members	Charter Members	Reinstate Members	Transfer Members	Total Member Added	Total Members Dropped	Gain/ Loss Members
2010-2011	11	-8	3	152	238	83	0	473	-670	-197
2011-2012	8	-6	2	266	160	12	4	442	-398	44
2012-2013	22	-7	15	500	552	14	7	1073	-527	546
2013-2014	7	-7	0	261	153	41	9	464	-935	-471
2014-2015	5	-6	-1	263	112	18	14	407	-451	-44
Average	11	-7	4	288	243	34	7	572	-596	-24









MBR0065 Page 1 of 1 7/23/2015 9:10:26AM